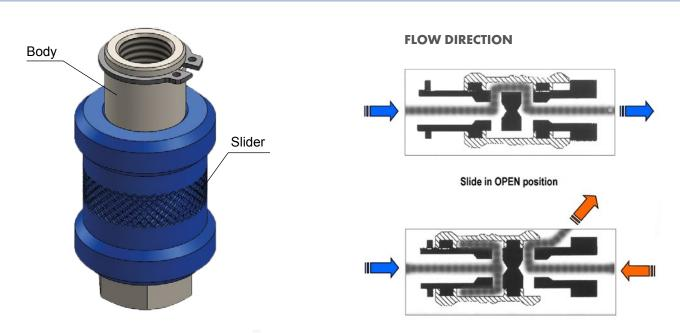


## **CONSTRUCTION DETAILS**



Slide in CLOSED position

## AIR FLOW RATE

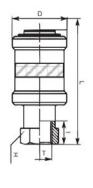
SLIDE VALVE - 1610

FLOW	M5x0,8	1/8″	1/4″	3/8″	1/2″	3/4"
Nl/min	100	680	1300	2100	3800	5700

Slide valve NPT thread

## Slide valve BSPP & metric thread



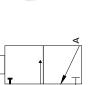


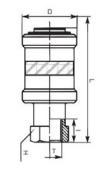
CODE	Т	D	I	L	Н	g
1610TRM5	M5x0,8	14	5,0	30,5	10	11
1610TR18	G 1/8"	25	9,0	48,0	14	51
1610TR14	G 1/4"	30	11,5	58,0	19	98
1610TR38	G 3/8"	35	12,0	70,0	22	156
1610TR12	G 1/2"	40	15,0	75,0	27	212
1610TR34	G 3/4"	50	16,5	83,0	32	317

1620

1610







CODE	Т	D	I	L	Н	g
1620TR18	N 1/8"	25	8	55,5	14	51
1620TR14	N 1/4"	30	11	69,0	19	98
1620TR38	N 3/8"	35	12	81,5	22	156
1620TR12	N 1/2"	40	15	90,0	27	212